

1800-1849 Fur Traders and Missionaries

Activities and lesson plan created by Michael Young, former History Department Chair, Omaha Burke High School. Edited by Lonnie Moore & Karen Graff.

activities

grade level

page


		•	
1	DISCUSSION Traders	8	2
2	ARTIFACT ANALYSIS Trading Post Artifacts	8	3
3	DISCUSSION Missionaries	HS	4
4	DISCUSSION The Fur Trade	HS	5
5	PHOTOGRAPH ANALYSIS Bodmer Painting	HS	6
6	PHOTOGRAPH ANALYSIS Platt Trading Post	HS	7
•	Resources		8
	Nebraska Department of Education Content Area Standards		A1



Traders

Activity Grade Level





activity

Discussion

Have students read the following sections in the 1800-1849 timeline of Nebraska Studies.

http://www.nebraskastudies.org/1800-1849/fur-traders-missionaries/the-fur-traders/

http://www.nebraskastudies.org/1800-1849/fur-traders-missionaries/joshua-pilcher/

Then have students answer the following questions:

- 1. Which of the four traders was the "best friend" of the Native Americans? What is your evidence?
- 2. What was the major motivation of someone to get into the fur trading business?
- 3. What are some positive outcomes for the Native Americans in making the trades?
- 4. What are some negative outcomes for the Native Americans in dealing with the fur traders?
- 5. What are some ways a trader could get the local Native Americans to see him as worthy of friendship and trustworthy?
- 6. What were some of the greatest problems facing fur traders?

■ Nebraska Department of Education Content Area Standards

Social Studies: SS 8.2.5; SS 8.4.1; SS 8.4.4; SS 8.4.5

Language Arts: LA 8.1.6 Comprehension; LA 8.4.1 Information Fluency



2 Trading Post Artifacts

Activity Grade Level





activity

Artifact Analysis

Have students read the following page on the 1800-1849 timeline of Nebraska Studies.

http://www.nebraskastudies.org/1800-1849/fur-traders-missionaries/joshua-pilcher/

Then, have students click on the photograph of typical trade goods of the period to enlarge it. Next, either hold a discussion using the questions below as a starting point or have students complete the Artifact Analysis Worksheet (adapted from the National Archives Artifact Analysis Worksheet) found in the Resources section.

- 1. What is an artifact?
- 2. What are each of the items in the photo starting at the left and moving to the right?
- 3. If you were a fur trader, which four of the items pictured do you think would be the best for trading purposes? Explain your answer.

■ Nebraska Department of Education Content Area Standards

Social Studies: SS 8.2.5; SS 8.4.1; SS 8.4.4; SS 8.4.5

Language Arts: LA 8.1.6 Comprehension; LA 8.2.1 Writing Process


Science: SC 8.1.1; SC 8.3.1; SC 8.3.3

Nebraska's PBS & NPR Stations

3 Missionaries

Activity Grade Level





activity

Discussion

Have students read the Missionaries pages in the Fur Traders and Missionaries section on the 1800-1849 timeline of Nebraska Studies.

http://www.nebraskastudies.org/1800-1849/fur-traders-missionaries/the-missionary-spirit/

http://www.nebraskastudies.org/1800-1849/fur-traders-missionaries/dunbar-allis/

http://www.nebraskastudies.org/1800-1849/fur-traders-missionaries/the-conversion-struggle/

Then, lead a discussion that analyzes the purpose and effectiveness of missionary societies, including the following topics:

- Moses and Eliza Merrill
- John Dunbar and Samuel Allis
- Big Ax and Shah-re-tah-riche
- The disagreement in how to approach the work of the mission between Dunbar/Allis and their mission board
- The link between conversion to Christianity and being made "civilized"
- Native American reaction to the Christian religion

■ Nebraska Department of Education Content Area Standards

Social Studies: SS 8.2.5; SS 8.4.1; SS 8.4.4; SS 8.4.5

Language Arts: LA 8.1.6 Comprehension; LA 8.4.1 Information Fluency; LA 8.2.1 Writing


Process; LA 8.2.2 Writing Modes



4 The Fur Trade

Activity Grade Level





activity

Discussion

Have students read the following pages in the Fur Traders and Missionaries section in the 1800-1849 timeline of Nebraska Studies.

http://www.nebraskastudies.org/1800-1849/fur-traders-missionaries/the-fur-traders/

http://www.nebraskastudies.org/1800-1849/fur-traders-missionaries/joshua-pilcher/

- Have students analyze the economic implications of the fur trade business from the perspective of the fur traders.
- 2. Have students analyze the implications of the fur trade business from the perspective of the fur buying consumer in Europe.
- 3. Have students evaluate how economic and geographic issues are interrelated.
- 4. Have students evaluate the fur trade from the perspective of Native Americans.
- Have students consider the environmental impact of the fur trade.

Nebraska Department of Education Content Area Standards

Social Studies: SS HS.2.1; SS HS.2.10; SS HS.3.5; SS HS.4.1; SS HS.4.3; SS HS.4.5

Language Arts: LA 12.1.6 Comprehension; LA 12.2.2 Writing Modes; LA 12.4.1 Information Fluency

Science: SC 12.1.1; SC 12.3.3; SC 12.4.2



5 Bodmer Painting

Activity Grade Level





activity

Photograph Analysis

Have students go to the following page within the Fur Traders and Missionaries section of the 1800-1849 timeline within Nebraska Studies:

http://www.nebraskastudies.org/1800-1849/fur-traders-missionaries/the-missionary-spirit/

Then have students use the Portrait Analysis Worksheet (adapted from the National Archives) below to analyze the Karl Bodmer painting of Otoe and Missouri Native Americans.

■ Nebraska Department of Education Content Area Standards

Social Studies: SS HS.2.1; SS HS.2.10; SS HS.3.5; SS HS.4.1; SS HS.4.3; SS HS.4.5

Language Arts: LA 12.1.6 Comprehension; LA 12.2.2 Writing Modes; LA 12.4.1 Information Fluency

Science: SC 12.1.1; SC 12.3.3; SC 12.4.2



6 Platt Trading Post

Activity Grade Level





activity

Photograph Analysis

Have students read the following page within the Fur Traders and Missionaries section of the 1800-1849 timeline of Nebraska Studies:

http://www.nebraskastudies.org/1800-1849/fur-traders-missionaries/the-conversion-struggle/

Then, have students use the Photograph Analysis Worksheet found in the Resource section of this lesson plan to analyze the photograph of the trading post operated by Platts near the Pawnee Reservation.

■ Nebraska Department of Education Content Area Standards

Social Studies: SS HS.2.1; SS HS.2.10; SS HS.3.5; SS HS.4.1; SS HS.4.3; SS HS.4.5

Language Arts: LA 12.1.6 Comprehension; LA 12.2.2 Writing Modes; LA 12.4.1 Information Fluency

Science: SC 12.1.1; SC 12.3.3; SC 12.4.2





1800-1849 Fur Traders and Missionaries

resources

	page
Graphic Organizer for the Fur Traders	9
National Archives: Artifact Analysis Worksheet	10
Portrait Analysis Worksheet: Otoe and Missouri Native Americans	11
National Archives: Photograph Analysis Worksheet	12

Nebraska Department of Education Academic Standards https://www.education.ne.gov/contentareastandards/

Nebraska Department of Education Social Studies and History Standards https://cdn.education.ne.gov/wp-content/uploads/2019/11/Nebraska-Social-Studies-Standards-Final-11-2019.pdf National Archives http://www.archives.gov/index.html

Library of Congress Learning Page Lesson Plans http://www.loc.gov/teachers/index.html



resources

Graphic Organizer for the Fur Traders

Name	Strengths	Weaknesses	Accomplishments
Lisa			
Pilcher			
Fontenelle			
Sarpy			

Analyze an Artifact

Meet the artifact. Material (check all that apply): Bone Pottery Metal ☐ Wood ■ Stone ■ Leather ☐ Cardboard ☐ Fabric ■ Glass Paper ☐ Plastic Other Observe its parts. Describe it as if you were explaining it to someone who can't see it. Think about: shape, color, texture, size, weight, age, condition, movable parts, or anything written on it. Try to make sense of it. Answer as best you can. Where is it from? When is it from? Who used it? List reasons you think so. What was it used for? List reasons you think so. What does this tell you about the people who made and used it? What does it tell you about technology at the time it was made? What is a similar item from today? Use it as historical evidence. What did you find out from this artifact that you might not learn anywhere else?

What other documents or historical evidence are you going to use to help you understand the event or time in which this artifact was used?



Portrait Analysis Worksheet: Otoe and Missouri Native Americans

Portrait Analysis Worksheet

Step 1. Observation		
Study the portrait for 1 m	inute. What is your initial impr	ression of the portrait?
Next, study each individu	ual separately to see what nev	v details become visible.
Use the chart below to dephysique.	escribe face, facial expression	n, hair and articles being worn, and
MISSOURI	OTOE	CHIEF
		
	-	
	-	
Which items being worn	are the result of trade with sor	meone like Fonenelle or Sarpy?
Step 2. Inference		
Based on what you have	observed above, list three thi	ings you might infer from this artwork
Step 3. Questions		
What questions does this	s artwork raise in your mind?	



Where could you find answers to them?

Analyze a Photograph

Meet the photo. Quickly scan the photo. What do you notice first? Type of photo (check all that apply): Portrait Landscape ☐ Aerial/Satellite ☐ Action ☐ Architectural Event ■ Family Panoramic Posed ☐ Candid ■ Documentary ■ Selfie Other Is there a caption? ☐ yes ☐ no Observe its parts. List the people, objects and activities you see. PFOPI F **OBJECTS ACTIVITIES** Write one sentence summarizing this photo. Try to make sense of it. Answer as best you can. The caption, if available, may help. Who took this photo? Where is it from? When is it from? What was happening at the time in history this photo was taken? Why was it taken? List evidence from the photo or your knowledge about the photographer that led you to your conclusion.

Use it as historical evidence.

What did you find out from this photo that you might not learn anywhere else?

What other documents, photos, or historical evidence are you going to use to help you understand this event or topic?



1800-1849 Fur Traders and Missionaries

appendix

Nebraska Department of Education Content Area Standards

Social Studies Standards



SS 8.2.5 Illustrate how international trade impacts individuals, organizations, and nations

SS 8.4.1 Analyze patterns of continuity and change over time in the United States history.

SS 8.4.4 Evaluate and interpret sources for perspective and historical context.

SS 8.4.5 Apply the inquiry process to construct and answer historical questions.

HS

SS HS.2.1 Apply economic concepts that support rational decision making.

SS HS.2.10 Investigate how international trade affects individuals, organizations, the domestic economy, and other nations.

SS HS.3.5 Evaluate issues and/or events using geographic knowledge and geospatial skills to make informed decisions.

SS HS.4.1 Analyze and evaluate patterns of continuity and change over time in history.

SS HS.4.3 Examine historical events from the perspectives of marginalized and underrepresented groups.

SS HS.4.5 Apply the inquiry process to construct and answer historical questions.



1800-1849 Fur Traders and Missionaries

appendix

Nebraska Department of Education Content Area Standards

Language Arts Standards

8

LA 8.1.6 Comprehension: Students will construct meaning by applying prior knowledge, using text information, and monitoring comprehension while reading increasingly complex gradelevel literary and informational text.

LA 8.2.1 Writing Process: Students will apply the writing process to plan, draft, revise, edit, and publish writing using correct spelling, grammar, punctuation, and other conventions of standard English appropriate for grade-level.

LA 8.2.2 Writing Modes: Students will write in multiple modes for a variety of purposes and audiences across disciplines.

LA 8.4.1 Information Fluency: Students will evaluate, create, and communicate information in a variety of media and formats (textual, visual, and digital). 12

LA 12.1.6 Comprehension: Students will construct meaning by applying prior knowledge, using text information, and monitoring comprehension while reading increasingly complex gradelevel literary and informational text.

LA 12.2.2 Writing Modes: Students will write in multiple modes for a variety of purposes and audiences across disciplines.

LA 12.4.1 Information Fluency: Students will evaluate, create, and communicate information in a variety of media and formats (textual, visual, and digital).



1800-1849 Fur Traders and Missionaries

appendix

Nebraska Department of Education Content Area Standards

Science Standards

8

- **8.1.1** Students will design and conduct investigations that will lead to descriptions of relationships between evidence and explanations.
- **8.3.1** Use a model to illustrate how photosynthesis transforms light energy into stored chemical energy. (Assessment does not include specific biochemical steps.)
- **8.3.3** Students will describe populations and ecosystems.

12

- **12.1.1** Students will design and conduct investigations that lead to the use of logic and evidence in the formulation of scientific explanations and models.
- **12.3.3** Students will describe, on a molecular level, the cycling of matter and the flow of energy between organisms and their environment.
- **12.4.2** Students will investigate the relationships among Earth's structure, systems, and processes.

